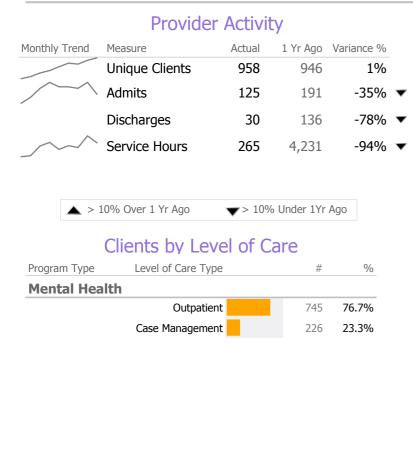
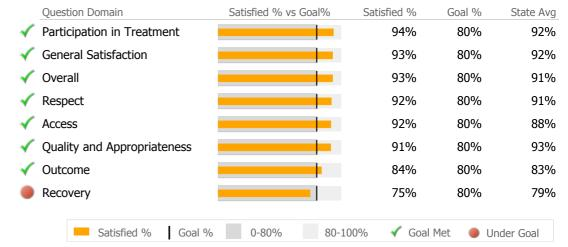
Optimus Health Care-Bennett Behavioral Health Stamford, CT

Connecticut Dept of Mental Health and Addiction Services Provider Quality Dashboard

Reporting Period: July 2016 - March 2017 (Data as of Jun 08, 2017)



Consumer Satisfaction Survey (Based on 144 FY16 Surveys)



Client Demographics

Age	#	%	State Avg	Gender	#	%	State Avg
18-25	56	6%	14%	Female	585	61%	▲ 40%
26-34 📒 📔	120	13%	▼ 24%	Male <mark>—</mark>	373	39%	▼ 60%
35-44	154	16%	20%	Transgender			0%
45-54	222	24%	22%				
55-64	249	27%	▲ 16%				
65+	136	15%	5%	Race	#	%	State Avg
				White/Caucasian	757	79%	▲ 65%
Ethnicity	#	%	State Avg	Black/African American 📘	181	19%	17%
Non-Hispanic	542	57%	▼ 74%	Asian	11	1%	1%
Hispanic-Other	384	40%	▲ 7%	Other	7	1%	▼ 13%
Hisp-Puerto Rican	29	3%	12%	Unknown	2	0%	3%
Unknown	2	0%	6%	Am. Indian/Native Alaskan			1%
, I I I I I I I I I I I I I I I I I I I				Multiple Races			1%
Hispanic-Mexican	1	0%	1%	Hawaiian/Other Pacific Islander			0%
Hispanic-Cuban			0%				
	Unique C	lients	State Avg	▲ > 10% Over State Avg	▼ > 10% L	Inder S	tate Avg

Optimus Health Care-Bennett Behavioral Health Mental Health - Case Management - Outreach & Engagement

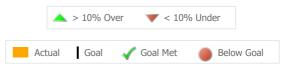
Program Activity

Measure	Actual	1 Yr Ago	Variance %	
Unique Clients	226	86	163%	
Admits	125	88	42%	▲
Discharges	30	19	58%	
Service Hours	265	102	159%	

Service Engagement







* State Avg based on 40 Active Outreach & Engagement Programs