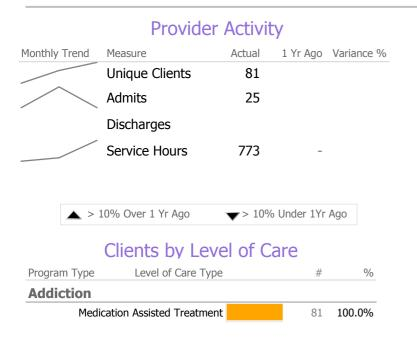
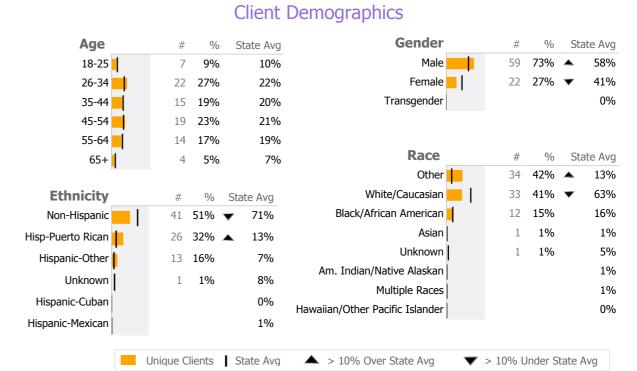
#### The Village for Families and Children Inc.

Hartford, CT

Connecticut Dept of Mental Health and Addiction Services Provider Quality Dashboard

Reporting Period: July 2018 - September 2018 (Data as of Dec 13, 2018)





Survey Data Not Available

#### **MAT - Naltrexone - Hartford**

The Village for Families and Children Inc.

Addiction - Medication Assisted Treatment - Naltrexone

Connecticut Dept of Mental Health and Addiction Services Program Quality Dashboard

Reporting Period: July 2018 - September 2018 (Data as of Dec 13, 2018)

#### **Program Activity**

Measure	Actual	1 Yr Ago	Variance %
Unique Clients	0		
Admits	-	-	
Discharges	-	_	

#### **Data Submission Quality**

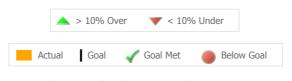
Data Entry	Actual	State Avg
Valid NOMS Data	N/A	100%
Valid TEDS Data	N/A	100%
On-Time Periodic	Actual	State Avg
6 Month Updates	N/A	N/A
Cooccurring	Actual	State Avg
MH Screen Complete	N/A	100%
SA Screen Complete	N/A	100%

# Data Submitted to DMHAS by Month Submitted Month Submitted

Admissions 0%

Discharges 0%

1 or more Records Submitted to DMHAS



<sup>\*</sup> State Avg based on 0 Active Naltrexone Programs

#### **STR E MAT Employment**

The Village for Families and Children Inc.

Addiction - Employment Services - Employment Services

## Connecticut Dept of Mental Health and Addiction Services Program Quality Dashboard

Reporting Period: July 2018 - September 2018 (Data as of Dec 13, 2018)

## **Program Activity**

Measure	Actual	1 Yr Ago	Variance %
Unique Clients	0		
Admits	-	-	
Discharges	-	-	
Service Hours	_	_	

#### **Data Submission Quality**

Data Entry	Actual	State Avg
Valid NOMS Data	N/A	99%
On-Time Periodic	Actual	State Avg
6 Month Updates	N/A	56%

# Data Submitted to DMHAS by Month

	Jul	Aug	Sep	% Months Submitted
Admissions				0%
Discharges				0%
	1 or mo	re Recoi	rds Subr	mitted to DMHAS

Clients Receiving Services		N/A	N/A	90%	70%	N/A	_
	Actual % vs Goal %	Actual	Actual %	Goal %	State Avg	Actual vs Goal	
Service Utilization							
Employed		N/A	N/A	35%	29%	-35%	_
National Recovery Measures (NOMS)	Actual % vs Goal %	Actual	Actual %	Goal %	State Avg	Actual vs Goal	
Recovery							



<sup>\*</sup> State Avg based on 7 Active Employment Services Programs

#### **STR E MAT Recovery Coach**

The Village for Families and Children Inc.

Addiction - Recovery Support - Peer Based Mentoring

Connecticut Dept of Mental Health and Addiction Services Program Quality Dashboard

Reporting Period: July 2018 - September 2018 (Data as of Dec 13, 2018)

## **Program Activity**

Measure	Actual	1 Yr Ago	Variance %
Unique Clients	0		
Admits	-	-	
Discharges	=	-	

# Data Submitted to DMHAS by Month Submitted Month Submitted





<sup>\*</sup> State Avg based on 0 Active Peer Based Mentoring Programs

Reporting Period: July 2018 - September 2018 (Data as of Dec 13, 2018)

## **Program Activity**

Measure	Actual	1 Yr Ago	Variance %
Unique Clients	81		
Admits	25	-	
Discharges	-	-	
Service Hours	773	_	

#### **Data Submission Quality**

Data Entry	Actual	State Avg
√ Valid NOMS Data	100%	94%
√ Valid TEDS Data	100%	100%
On-Time Periodic	Actual	State Avg
6 Month Updates	0%	39%
Cooccurring	Actual	State Avg
MH Screen Complete	0%	86%
✓ SA Screen Complete	100%	100%
,		
Diagnosis	Actual	State Avg
√ Valid Axis I Diagnosis	100%	99%
✓ Valid Axis V GAF Score	100%	93%

#### Data Submitted to DMHAS by Month

	100%
	0%
	100%



<sup>\*</sup> State Avg based on 5 Active Buprenorphine Maintenance Programs